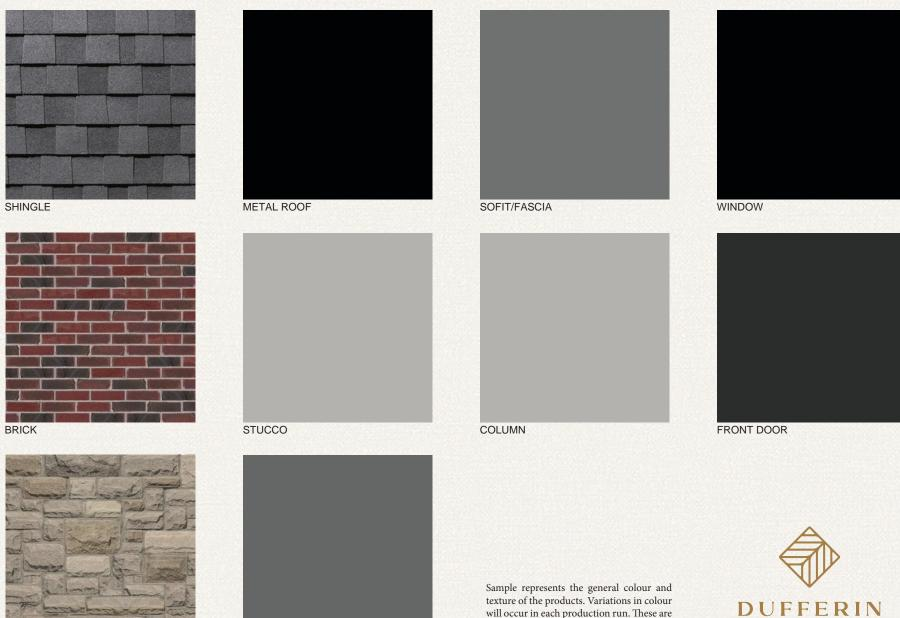
Exterior Colour Package 1 • Elevation A



STONE

GARAGE DOOR

representative samples only. Some samples apply to certain elevations. E.&O.E.



Exterior Colour Package 2 • Elevation A




STONE

GARAGE DOOR

texture of the products. Variations in colour will occur in each production run. These are representative samples only. Some samples apply to certain elevations. E.&O.E.



Exterior Colour Package 3 • Elevation A



STONE

GARAGE DOOR

will occur in each production run. These are representative samples only. Some samples apply to certain elevations. E.&O.E.



Exterior Colour Package 1 • Elevation B






STONE

Sample represents the general colour and texture of the products. Variations in colour will occur in each production run. These are representative samples only. Some samples apply to certain elevations. E.&O.E.



Exterior Colour Package 2 • Elevation B






STONE

Sample represents the general colour and texture of the products. Variations in colour will occur in each production run. These are representative samples only. Some samples apply to certain elevations. E.&O.E.



Exterior Colour Package 3 · Elevation B





STONE

Sample represents the general colour and texture of the products. Variations in colour will occur in each production run. These are representative samples only. Some samples apply to certain elevations. E.&O.E.

